Baltimore Bays B00

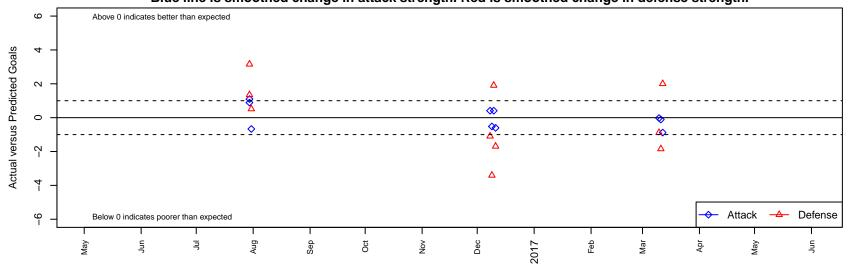
, MD B00 total strength=1773 attack=41.9 defense=20.2 alt names used:
BALTIMORE BAYS 00/01 (MD)
BALTIMORE BAYS BAYS 00 (MD)
Baltimore Bays 00 (MD)

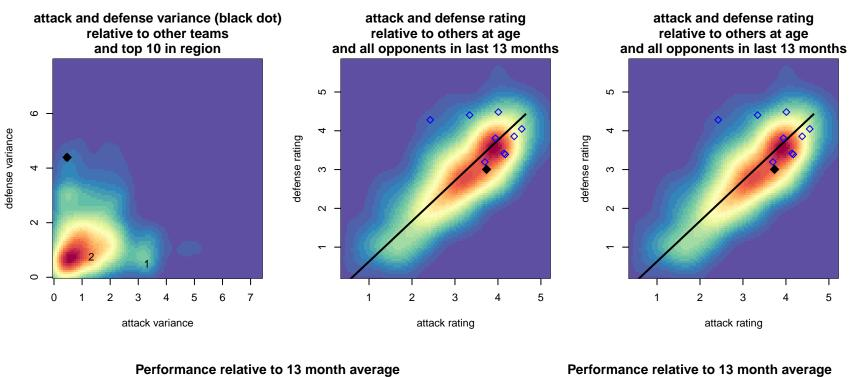
Venues played: 2016 Surf Cup Super Black U17 2016 USYS National League U17 2016 NV Players Showcase USYS National Lea

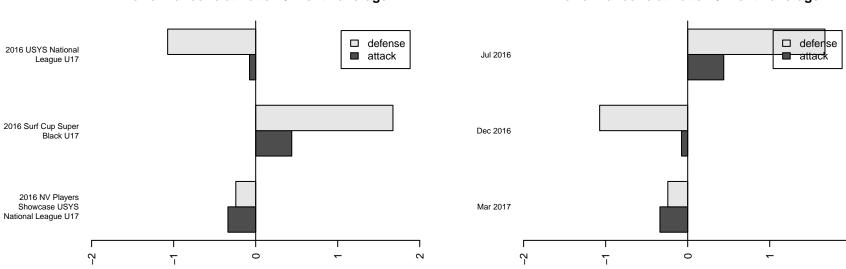
Baltimore Bays B00

Dots are actual minus expected GF (blue circles) and GA (red triangles).

Blue line is smoothed change in attack strength. Red is smoothed change in defense strength.

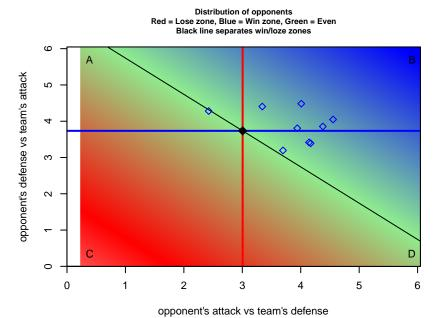






average number of goals per game relative to expected

average number of goals per game relative to expected



olot. A=Neither has attack advantage, B=Opponent has both attack and defense advantage, C=Opponent has both attack and defense disadvantage, D=Both have

date	home		away		venue	pred.home	pred.away
2017-03-12	Baltimore Bays B00	1	FLSA Libertyville FC 1974 B00	0	2016 NV Players Showcase USYS National L	1.88	2.00
2017-03-11	Baltimore Bays B00	1	Seattle United Copa B00	5	2016 NV Players Showcase USYS National L	1.11	3.16
2017-03-10	Sparta United Premier B00	3	Baltimore Bays B00	1	2016 NV Players Showcase USYS National L	2.12	1.02
2016–12–11	HMMS Eagle FC Titans B00	3	Baltimore Bays B00	0	2016 USYS National League U17	1.31	0.60
2016-12-10	Baltimore Bays B00	2	TUSC Red B00	1	2016 USYS National League U17	1.59	2.90
2016-12-09	FC Dallas Che B00	6	Baltimore Bays B00	0	2016 USYS National League U17	2.59	0.52
2016-12-08	Baltimore Bays B00	2	Lou Fusz Geerling White B00	4	2016 USYS National League U17	1.59	2.90
2016-07-31	Baltimore Bays B00	0	Arsenal FC Academy USSDA B00	0	2016 Surf Cup Super Black U17	0.67	0.52
2016-07-30	Tijuana Xoloitzcuintles B00	3	Baltimore Bays B00	2	2016 Surf Cup Super Black U17	4.35	0.90
2016-07-30	Baltimore Bays B00	2	Seattle United Copa B00	0	2016 Surf Cup Super Black U17	1.11	3.16